#### **SPIARE RECESSED**

#### E9R145-

base number

Finish Options

 $1. To \ build\ a\ product\ code\ in\ our\ configurator\ select\ the\ specify\ button\ on\ the\ base\ model\ \#\ product\ page$ 

2. To build a manual product code on this datasheet choose from the options listed below in blue font and add the suffix to the base model #

#### GENERAL

Series: Spiare	
Brand: Platek	
Division: Exterior	
Mounting Type: Recessed	
Mounting Location: Wall	
Subcategory: Pedestrian	


PHYSICAL
Shape: Square
Length (mm): 80
Length (in): 3 1/8
Height (mm): 80
Depth (mm): 37.5
Height (in): 3 1/8
Depth (in): 1 ½
Light Distribution: Direct
Diffuser: Clear tempered glass
Fixture Finish: BLK / WHI / GRY / COR / ANT / BRZ
Fixture Material: Aluminum Die Cast
Cut-out Measurements: 200 x 44.5mm


Cut-out Measurements: 200 x 44.5mm
ELECTRICAL
Lamp Type: LED (Zhaga Standard)
Input Wattage (W): 2.5
Total Output Wattage (W): 1.9
Dimming: Non-Dimmable
Driver Included: Yes
Driver Location: Remote
Driver Type: Constant Voltage - 120 Vac
Driver Class: Class 2
Input Voltage (V): 120
Output Voltage (V): 24
LED

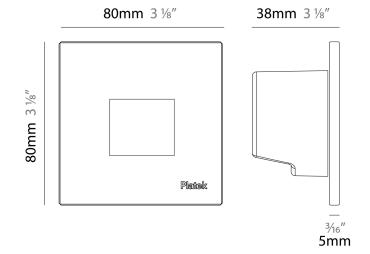
Output Voltage (V): 24
LED
Number of LEDs: 1
Color Temperature (°K): 3000
Max. Delivered Lumen (lm): 25
Nominal Lumen (lm): 250
CRI: >80 CRI
Lamp Life (hrs): 50000
OPTICAL

Beam Angle: Asymmetrical

RATINGS AND CERTIFICATIONS	
Certified By: Certified for North American Standards	
IP rating: IP65	
IK Rating: IK05	





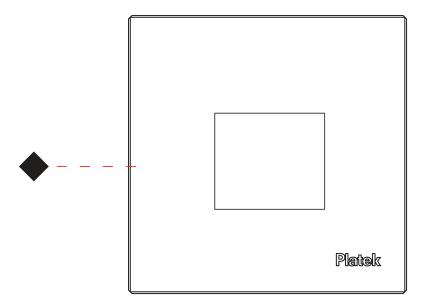






E9R145-

ROJECT	
YPE	
PECIFIER	
UANTITY	
ATE	







E9R146-

base number

Temperature Options

1.To build a product code in our configurator select the specify button on the base model # product page

2. To build a manual product code on this datasheet choose from the options listed below in blue font and add the suffix to the base model #

#### **GENERAL**

Series: Spiare Brand: Platek Division: Exterior Mounting Type: Recessed Mounting Location: Wall Subcategory: Pedestrian

PHYSICAL Shape: Square Length (mm): 80 Length (in): 3 1/8 Height (mm): 80 Depth (mm): 37.5 Height (in): 3 1/8 Depth (in): 1 1/2 Light Distribution: Direct Diffuser: Clear tempered glass Fixture Finish: BLK / WHI / GRY / COR / ANT / BRZ Fixture Material: Aluminum Die Cast

#### **ELECTRICAL**

Lamp Type: LED (Zhaga Standard) Input Wattage (W): 2.5 Total Output Wattage (W): 1.9 Dimming: Non-Dimmable Driver Included: Yes Driver Location: Remote Driver Type: Constant Voltage - 120 Vac Driver Class: Class 2 Input Voltage (V): 120 Output Voltage (V): 24

#### LED

Color Temperature (°K): 2700 / 3000 / 4000

Max. Delivered Lumen (lm): 10 Nominal Lumen (lm): 250 / 260 CRI: >80 CRI

Lamp Life (hrs): 50000

Number of LEDs: 1


#### OPTICAL

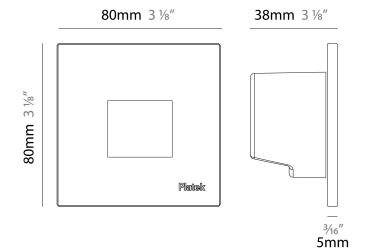
Beam Angle: Diffused

#### **RATINGS AND CERTIFICATIONS**

Certified By: Certified for North American Standards IP rating: IP65 IK Rating: IK05

PROJECT	
TYPE	
SPECIFIER	
QUANTITY	
DATE	



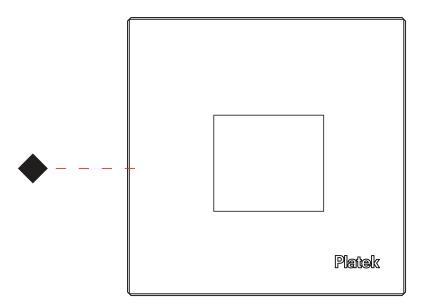






E9R146-

PROJECT
ГҮРЕ
SPECIFIER
QUANTITY
DATE





#### **SPIARE RECESSED**

#### E9R147-

base number Finish

Options

 $1. To \ build\ a\ product\ code\ in\ our\ configurator\ select\ the\ specify\ button\ on\ the\ base\ model\ \#\ product\ page$ 

2. To build a manual product code on this datasheet choose from the options listed below in blue font and add the suffix to the base model #

#### GENERAL

Series: Spiare	
Brand: Platek	
Division: Exterior	
Mounting Type: Recessed	
Mounting Location: Wall	
Subcategory: Pedestrian	

#### PHYSICAL

Shape: Square
Length (mm): 80
Length (in): 3 1/8
Height (mm): 80
Depth (mm): 37.5
Height (in): 3 1/8
Depth (in): 1 ½
Light Distribution: Direct
Diffuser: Clear tempered glass
Fixture Finish: BLK / WHI / GRY / COR / ANT / BRZ
Fixture Material: Aluminum Die Cast

#### ELECTRICAL

ELECTRICAL
Lamp Type: LED (Zhaga Standard)
Input Wattage (W): 6
Dimming: Non-Dimmable
Driver Included: Yes
Driver Location: Remote
Driver Type: Constant Voltage - 120 Vac
Driver Class: Class 2
Input Voltage (V): 120
Output Voltage (V): 24


LED
Number of LEDs: 1
Color Temperature (°K): 3000
Max. Delivered Lumen (lm): 10
Nominal Lumen (lm): 250
CRI: >80 CRI
Lamp Life (hrs): 50000

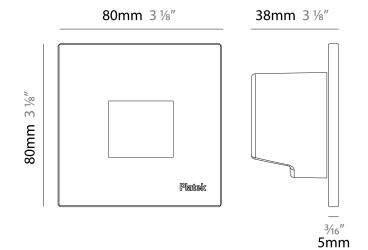
#### OPTICAL

Beam Angle: Asymmetrical	

Certified By: Certified for North American Standards		
IP rating: IP65		
IK Rating: IK05		

PROJECT		
TYPE		
SPECIFIER		
QUANTITY		
DATE		



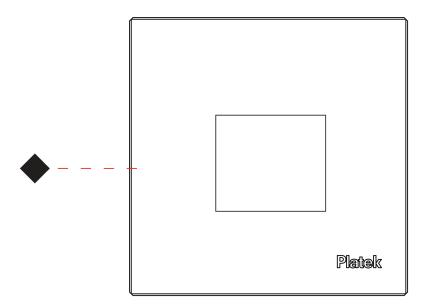






E9R147-

PROJECT	
YPE	
SPECIFIER	
QUANTITY	
DATE	





#### **SPIARE RECESSED**

#### E9R149-

base number

Options

1.To build a product code in our configurator select the specify button on the base model # product page

2. To build a manual product code on this datasheet choose from the options listed below in blue font and add the suffix to the base model #

#### GENERAL

Series: Spiare	
Brand: Platek	
Division: Exterior	
Mounting Type: Recessed	
Mounting Location: Wall	
Subcategory: Pedestrian	

PHYSICAL	
Shape: Square	
Length (mm): 120	
Length (in): 4 <sup>3</sup> / <sub>4</sub>	
Height (mm): 80	
Depth (mm): 37.5	
Height (in): $3\frac{1}{8}$	
Depth (in): 1 ½	
Light Distribution: Direct	
Diffuser: Clear tempered glass	
Fixture Finish: BLK / WHI / GRY / COR / ANT / BRZ	
Fixture Material: Aluminum Die Cast	
Cut-out Measurements: 200 x 44.5mm	
-	

#### ELECTRICAL


ELECTRICAL
Lamp Type: LED
Input Wattage (W): 6
Dimming: Non-Dimmable
Driver Included: No
Driver Location: Remote
Driver Type: Constant Voltage - 120 Vac
Driver Class: Class 2
Housing: ENCP4
Input Voltage (V): 120
Output Voltage (V): 24
IFD

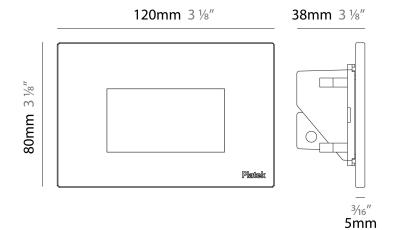
Output Voltage (V): 24	
LED	
Number of LEDs: 1	
Color Temperature (°K): 3000	
Max. Delivered Lumen (lm): 130	
Nominal Lumen (lm): 400	
CRI: >80 CRI	
Lamp Life (hrs): 50000	
OPTICAL	

Beam Angle: Asymmetrical

Certified By: Certified for North American Standards
IP rating: IP65
IK Rating: IK05





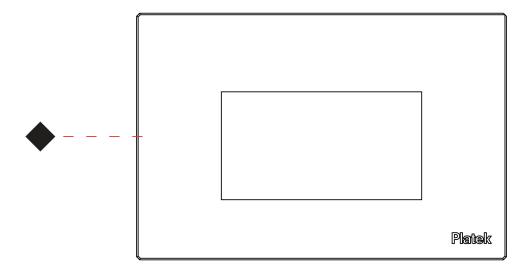






E9R149-

PROJECT
ТҮРЕ
SPECIFIER
QUANTITY
DATE





#### **SPIARE RECESSED**

#### E9R150-

base number

Color	Finish
Temperature	Options

1.To build a product code in our configurator select the specify button on the base model # product page

2. To build a manual product code on this datasheet choose from the options listed below in blue font and add the suffix to the base model #

#### GENERAL

Series: Spiare	
Brand: Platek	
Division: Exterior	
Mounting Type: Recessed	
Mounting Location: Wall	
Subcategory: Pedestrian	

Subcategory: Pedestrian
PHYSICAL
Shape: Square
Length (mm): 120
Length (in): 4 <sup>3</sup> / <sub>4</sub>
Height (mm): 80
Depth (mm): 37.5
Height (in): 3 1/8
Depth (in): 1 ½
Light Distribution: Direct
Diffuser: Clear tempered glass
Fixture Finish: BLK / WHI / GRY / COR / ANT / BRZ
Fixture Material: Aluminum Die Cast
TI TOTAL CALL

#### **ELECTRICAL**

Lamp Type: LED
Input Wattage (W): 6
Dimming: Non-Dimmable
Driver Included: No
Driver Location: Remote
Driver Type: Constant Voltage - 120 Vac
Driver Class: Class 2
Housing: ENCP4
Input Voltage (V): 120
Output Voltage (V): 24

#### LED

### Number of LEDs: 1 Color Temperature (°K): 2700 / 3000 / 4000


Max	. Delivered Lumen (lm): 50
Non	ninal Lumen (lm): 400/415
CRI:	>80 CRI

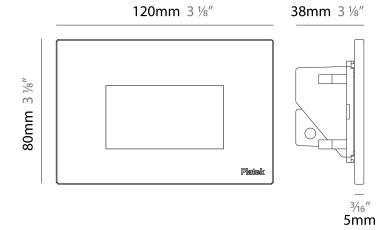
### Lamp Life (hrs): 50000 OPTICAL

Beam Angle: Diffused

Certified By: Certified for North American Standards	
IP rating: IP65	
IK Rating: IK05	

PROJECT	
ТҮРЕ	
SPECIFIER	
QUANTITY	
DATE	



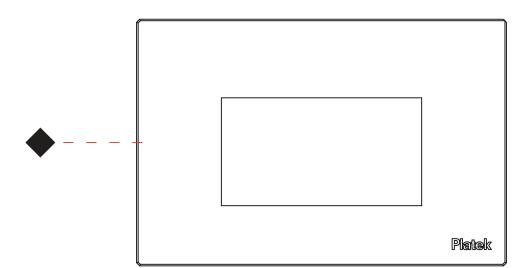






E9R150-

PROJECT	
ТҮРЕ	
SPECIFIER	
QUANTITY	
DATE	





#### **SPIARE RECESSED**

#### E9R151-

base number

Options

 $1. To \ build\ a\ product\ code\ in\ our\ configurator\ select\ the\ specify\ button\ on\ the\ base\ model\ \#\ product\ page$ 

2. To build a manual product code on this datasheet choose from the options listed below in blue font and add the suffix to the base model #

#### GENERAL

Series: Spiare	
Brand: Platek	
Division: Exterior	
Mounting Type: Recessed	
Mounting Location: Wall	
Subcategory: Pedestrian	

#### PHYSICAL

Shape: Square
Length (mm): 120
Length (in): 4 ¾
Height (mm): 80
Depth (mm): 37.5
Height (in): 3 1/8
Depth (in): 1 ½
Light Distribution: Direct
Diffuser: Clear tempered glass
Fixture Finish: BLK / WHI / GRY / COR / ANT / BRZ
Fixture Material: Aluminum Die Cast

#### ELECTRICAL


LLLCTRICAL
Lamp Type: LED
Input Wattage (W): 6
Dimming: Non-Dimmable
Driver Included: No
Driver Location: Remote
Driver Type: Constant Voltage - 120 Vac
Driver Class: Class 2
Housing: ENCP4
Input Voltage (V): 120
Output Voltage (V): 24

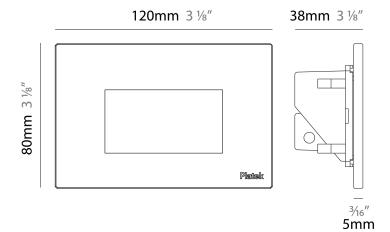
LED
Number of LEDs: 1
Color Temperature (°K): 3000
Max. Delivered Lumen (lm): 50
Nominal Lumen (lm): 250
CRI: >80 CRI
Lamp Life (hrs): 50000
OPTICAL

Beam Angle: Asymmetrica	aı

	Certified By: Certified for North American Standards
	IP rating: IP65
	IK Rating: IK05

PROJECT		
TYPE		
SPECIFIER		
QUANTITY		
DATE		



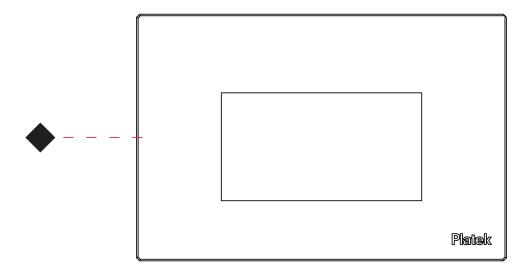






E9R151-

PROJECT	
ТҮРЕ	
SPECIFIER	
QUANTITY	
DATE	





#### **SPIARE RECESSED**

#### E9R153-

base number

Options

 $1. To \ build\ a\ product\ code\ in\ our\ configurator\ select\ the\ specify\ button\ on\ the\ base\ model\ \#\ product\ page$ 

2. To build a manual product code on this datasheet choose from the options listed below in blue font and add the suffix to the base model #

#### GENERAL

Series: Spiare	
Brand: Platek	
Division: Exterior	
Mounting Type: Recessed	
Mounting Location: Wall	
Subcategory: Pedestrian	

Subcutegory: redestrian	
PHYSICAL	
Shape: Square	
Length (mm): 190	
Length (in): 7 ½	
Height (mm): 80	
Depth (mm): 37.5	
Height (in): 3 ½	
Depth (in): 1 ½	
Light Distribution: Direct	
Diffuser: Clear tempered glass	
Fixture Finish: BLK / WHI / GRY / COR / ANT / BRZ	
Fixture Material: Aluminum Die Cast	
Cut-out Measurements: 200 x 44.5mm	

#### FI FCTRICAL


ELECTRICAL
Lamp Type: LED
Input Wattage (W): 8
Dimming: Non-Dimmable
Driver Included: No
Driver Location: Remote
Driver Type: Constant Voltage - 120 Vac
Driver Class: Class 2
Housing: ENCP4
Input Voltage (V): 120
Output Voltage (V): 24


LED
Number of LEDs: 1
Color Temperature (°K): 3000
Max. Delivered Lumen (lm): 150
Nominal Lumen (lm): 550
CRI: >80 CRI
Lamp Life (hrs): 50000

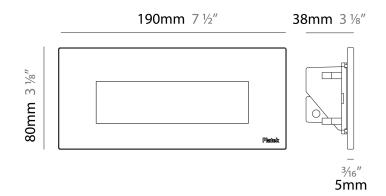
#### OPTICAL

Beam Angle: Asymmetrical

Certified By: Certified for North American Standards		
IP rating: IP65		
IK Rating: IK05		





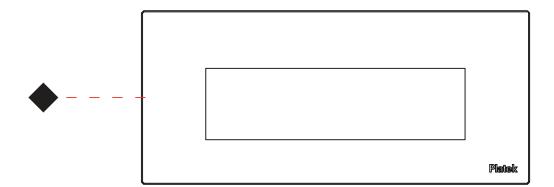






E9R153-

PROJECT
ГҮРЕ
SPECIFIER
QUANTITY
DATE







EVD.	1 C A
	1 <b>5</b> 4-

base number

Color	Finish
Temperature	Options

1. To build a product code in our configurator select the specify button on the base model # product page

2. To build a manual product code on this datasheet choose from the options listed below in blue font and add the suffix to the base model #

#### GENERAL

Series: Spiare	
Brand: Platek	
Division: Exterior	
Mounting Type: Recessed	
Mounting Location: Wall	
Subcategory: Pedestrian	

Subcategory: Pedestrian	
PHYSICAL	
Shape: Square	
Length (mm): 190	
Length (in): 7 ½	
Height (mm): 80	
Depth (mm): 37.5	
Height (in): 3 ½	
Depth (in): 1 ½	
Light Distribution: Direct	
Diffuser: Clear tempered glass	
Fixture Finish: BLK / WHI / GRY / COR / ANT / BRZ	
Fixture Material: Aluminum Die Cast	

#### ELECTRICAL

ELECTRICAL
Lamp Type: LED
Input Wattage (W): 8
Dimming: Non-Dimmable
Driver Included: No
Driver Location: Remote
Driver Type: Constant Voltage - 120 Vac
Driver Class: Class 2
Housing: ENCP4
Input Voltage (V): 120
Output Voltage (V): 24

#### LED

### Number of LEDs: 1


Color Temperature (°K): 2700 / 3000 / 4000	
Max. Delivered Lumen (lm): 60	
Nominal Lumen (lm): 550	
CRI: >80 CRI	
Lamp Life (hrs): 50000	

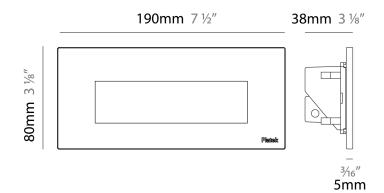
#### OPTICAL

Beam Angle: Diffused

Certified By: Certified for North American Standards		
IP rating: IP65		
IK Rating: IK05		

PROJECT			
TYPE			
SPECIFIER			
QUANTITY			
DATE			



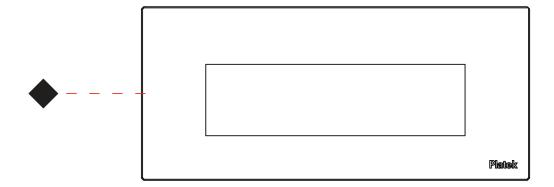






E9R154-

PROJECT	
TYPE	_
SPECIFIER	_
QUANTITY	_
DATE	





#### **SPIARE RECESSED**

#### E9R155-

base number Finish

Options

1.To build a product code in our configurator select the specify button on the base model # product page

2. To build a manual product code on this datasheet choose from the options listed below in blue font and add the suffix to the base model #

#### GENERAL

Series: Spiare	
Brand: Platek	
Division: Exterior	
Mounting Type: Recessed	
Mounting Location: Wall	
Subcategory: Pedestrian	

#### PHYSICAL

Shape: Square
Length (mm): 190
Length (in): 7 ½
Height (mm): 80
Depth (mm): 37.5
Height (in): 3 1/8
Depth (in): 1 ½
Light Distribution: Direct
Diffuser: Clear tempered glass
Fixture Finish: BLK / WHI / GRY / COR / ANT / BRZ
Fixture Material: Aluminum Die Cast

#### **ELECTRICAL**


Lamp Type: LED
Input Wattage (W): 8
Dimming: Non-Dimmable
Driver Included: No
Driver Location: Remote
Driver Type: Constant Voltage - 120 Vac
Driver Class: Class 2
Housing: ENCP4
Input Voltage (V): 120
Output Voltage (V): 24

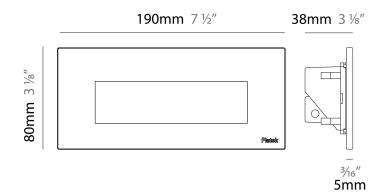
LED
Number of LEDs: 1
Color Temperature (°K): 3000
Max. Delivered Lumen (lm): 60
Nominal Lumen (lm): 550
CRI: >80 CRI
Lamp Life (hrs): 50000
OPTICAL

Beam	Angle:	Diffusea

Certified By: Certified for North American Standards		
IP rating: IP65		
IK Rating: IK05		





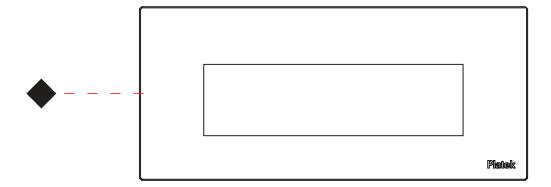






E9R155-

PROJECT	
ТУРЕ	
SPECIFIER	
QUANTITY	
DATE	







#### **SPIARE**

#### **Fixture Finish**













**Digital:** Not all screens are calibrated the same, and therefore, colors will appear differently between screens. **Physical:** When texture is involved, there will be variations in color, character and tone within a product series and between product families.





#### **SPIARE**

	PROJECT
	TYPE
	SPECIFIER
	QUANTITY
	DATE

### **LEGEND**

<u></u> 1	floor-mounted	¥	pivotable	⊛	special LED (upon request) RGB, RGBW, tunable, gold+, meat+, art+, fashion+
7	wall and ceiling: recessed and surface mounted	J	rotating	0	warm dim / natural dimming LED
<u> </u>	ceiling-mounted and wall-mounted	Œ	illuminate tilted	0	rechargeable battery powered
<b>→</b>    \	wall-mounted	I	color of suspension cable	71400	fixture with natural vivid LED (upon request)
<b>Y</b>	omni-directional light distribution	→	length of suspension cable	CRI	color rendering index
	direct light distribution		reflector degree selection	(K)	color temperature
X	direct/indirect light distribution	s s	super spot	(X)	lumen (luminous flux)
M	indirect light distribution	*	lens	(₹	efficacy (lumens per watt)
T a	asymmetric light distribution	8	lens pack	UGR	Unified Glare Rating (UGR) range from 5-40
	aura light distribution	0	shine ring	€	marine grade (AISI 316 stainless steel)
3	round wall or ceiling cut-out	0	integrated shine ring with diffuser	3	walk on
<b>□</b>	square wall or ceiling cut-out	Ċ	free individual colors 01-29	<b>②</b>	drive on
c√c t	the supplied jig specifies the cutout dimensions	C	individual colors: 00 (free of charge), 01-25 (extra charge)	OSC	Dark Sky Compliance
<b>d</b>	minimum distance (meters) lamp - object	<b>♦</b>	luminaire part to be colored (F1)	Ġ	Americans with Disabilities Act (less than 4" off the wall located between 27"-84" from floor)
<u>+</u>	recessed depth		luminaire part to be colored (F2)		lamp protected against explosion
1	ceiling thickness in mm		luminaire part to be colored (F3)		blown glass using traditional methods by master glass blower
1	ceiling thickness selection		luminaire part to be colored (F4)		acoustic material
<u> </u>	dimmable DP (phase), DV (0-10V), DD (dali), DS (step-dim)	•	luminaire part to be colored (F5)		protection class I, protection insulation
i i	included or excluded LED driver/transformer/ control gear	•	color of 3-circuit adaptor		protection class II, protection insulation
<del>ک</del> ہ	separately switchable	$\odot$	indirect diffuser		ETL Certified to UL and CSA Standards
• <i>y</i> ) s	sensor	0	direct diffuser	։ (Մ) us	UL Certified to UL and CSA Standards
(i)	remote control	0	ball-proof (upon request)	<b>(B)</b>	CSA Certified to UL and CSA Standards
7	available upon request	0	accessory	$\mathbf{Z}$	Certified for North American Standards

#### **IP RATING**

IP20	protected against ingress of solid bodies greater than 12.5mm (finger)
IP33	protected against ingress of solid bodies greater than 2.5mm protected against sprays of water up to 60 degrees from the vertical (rain)
IP40	protected against ingress of solid bodies greater than 1mm (wire) no protection against the ingress of moisture
IP43	protected against ingress of solid bodies greater than 1mm (wire) protected against sprays of water up to 60 degrees from the vertical (rain)
IP44	protected against ingress of solid bodies greater than 1mm (wire) protected against water splashed from all directions
IP54	protected against limited ingress of dust (wet rooms/covered outdoor areas) protected against water splashed from all directions
IP65	protected against ingress of dust protected against jets of water
IP66	protected against ingress of dust protected against powerful jets of water or heavy seas
IP67	protected against ingress of dust protected against immersion of water between 15cm - 1m for 30 minutes
IP68	protected against ingress of dust protected against immersion of water under pressure for long periods

#### **IK RATING**

100000	288 (400 C) - 26 5 (100 C) - 26 5 (
IK02	protected against 0.2 joules impact (equivalent to 0.25kg mass dropped from 80mm above the surface)
ІКОЗ	protected against 0.35 joules impact (equivalent to 0.25kg mass dropped from 140mm above the surface)
IK04	protected against 0.5 joules impact (equivalent to 0.25kg mass dropped from 200mm above the surface)
IK05	protected against 0.7 joules impact (equivalent to 0.25kg mass dropped from 280mm above the surface)
IK06	protected against 1 joules impact (equivalent to 0.25kg mass dropped from 400mm above the surface)
IK07	protected against 2 joules impact (equivalent to 0.5kg mass dropped from 400mm above the surface) $$
IK08	protected against 5 joules impact (equivalent to 1.7kg mass dropped from 300mm above the surface)
IK09	protected against 10 joules impact (equivalent to 5.0kg mass dropped from 200mm above the surface)

protected against 20 joules impact (equivalent to 5.0kg mass dropped from 400mm above the surface)

protected against 0.14 joules impact (equivalent to 0.25kg mass dropped from 56mm above the surface)  $\,$